

# GPB890 Push Button Product Specification Issue 02: 05.01.2021



#### Disclaimer:

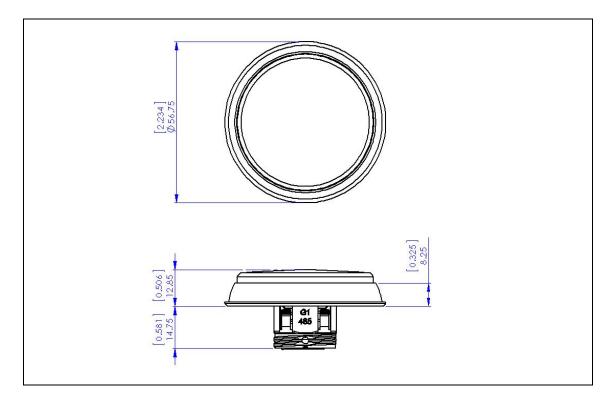
The information provided within this product specification is intended only to make the reader aware of the product's technical data and its use thereof. As such, Gamesman Ltd shall not be held liable for any loss or damage to the assembly or component within, arising from its misuse or from the unintended use of information or particulars included within, or any omission from, this document.

Design and specifications are subject to change without notice.

Failure to observe the interface requirements specified in this document may result in damage to the electronics and resultant performance characteristics of the product.

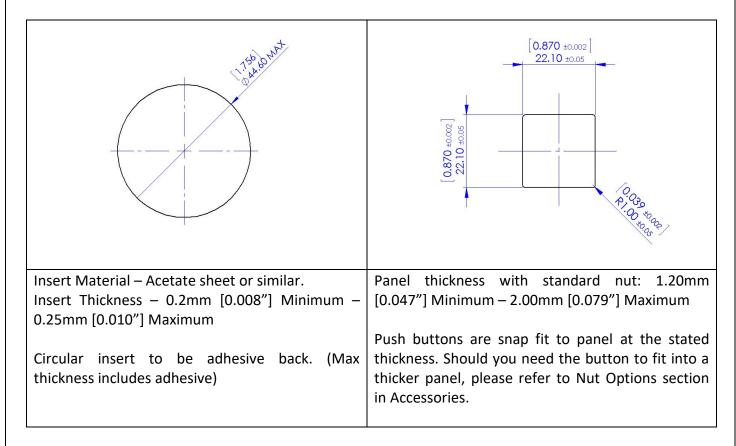
### 1. Product Dimensions

a) General Dimensions

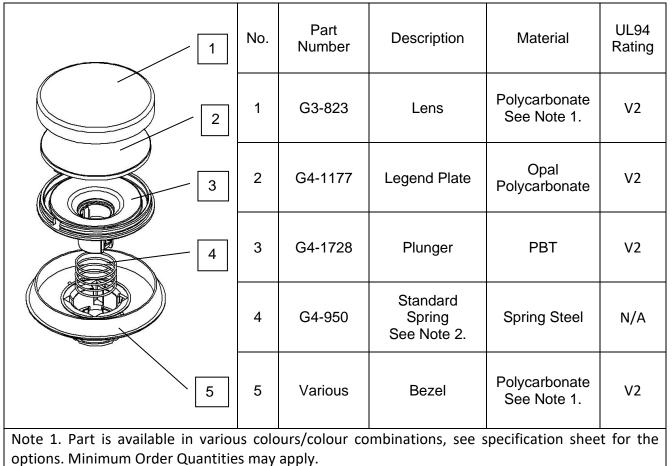


b) Insert Dimensions

c) Panel Cut out Details



#### 2. <u>Product Identification</u>



Note 2. All push buttons are supplied as standard with a light spring. A heavy force spring is available on request.

#### 3. Product Compatibility

#### a) Switch Systems

| <u>System Z</u>  |  |
|------------------|--|
| <u>System Y</u>  |  |
| <u>System U2</u> |  |
| <u>System U1</u> |  |
| <u>System W</u>  |  |
| <u>System WA</u> |  |
| <u>System WB</u> |  |

#### b) LED Solutions

Please refer to the link for the latest LED Capsules supported by the switch systems listed above.

c) Lamp Solutions – T-1 ½ - 5mm Lead Free Wedge Base Lamps

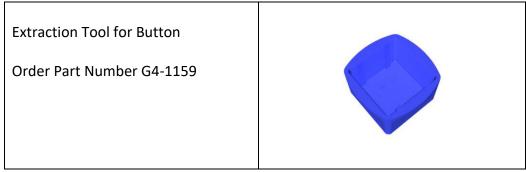
Please refer to the link for the Lamps supported by the switch systems listed above.

#### 4. Accessories

a) Nut Options

| · . |  |                                   |  |
|-----|--|-----------------------------------|--|
|     | There are various nuts available for the GPB890 button. To specify which nut |                                   |  |
|     | to use please refer to table below.  |                                   |  |
|     | For buttons in panels over 1.5mm and using a nut, we recommend that the      |                                   |  |
|     | bezel clips are removed in Gamesman production.                              |                                   |  |
|     | Panel Thickness  | Colour / Part Number              |  |
|     | 1mm – 1.9mm  | Black / G4-521                    |  |
|     | 1.9mm – 2.9mm  | Translucent Red / GMP00694-TRD    |  |
|     | 2.9mm – 3.9mm  | Opal / GMP00695-OL                |  |
|     | 3.9mm – 4.9mm  | Translucent Orange / GMP00696-TOE |  |
| ĺ   | 6.3mm – 7.2mm  | Black / G4-878                    |  |
|     |  |                                   |  |

### b) Extractor Tool



### 5. Specification Sheet

Click the link below to complete a specification sheet of your requirements. If you have any questions regarding your options that are not covered in this document, please contact our sales team.

## GPB890.xls

#### **Packaging**

Standard Packaging format for these buttons:

Lens & Legend Packed Separately in Bulk Switch Connection System Assembled to the Button Button Assembly Packed in Trays

For any deviations from this please refer to specification sheet.

#### Space Models

3D CAD models are available on request, please contact our Sales team.



GAMESMAN LTD CROMPTON FIELDS, CROMPTON WAY, CRAWLEY, WEST SUSSEX, RH10 9QB TEL: +44 (0) 1293 418888 FAX: +44 (0) 1293 418880

#### **REGISTERED IN ENGLAND No. 3027138**

Website: www.gamesman.co.uk E-mail: sales@gamesman.co.uk